# BUSINESS FINLAND

# NEW FDI TO FINLAND 2021

NLAND

13 Feb 2022

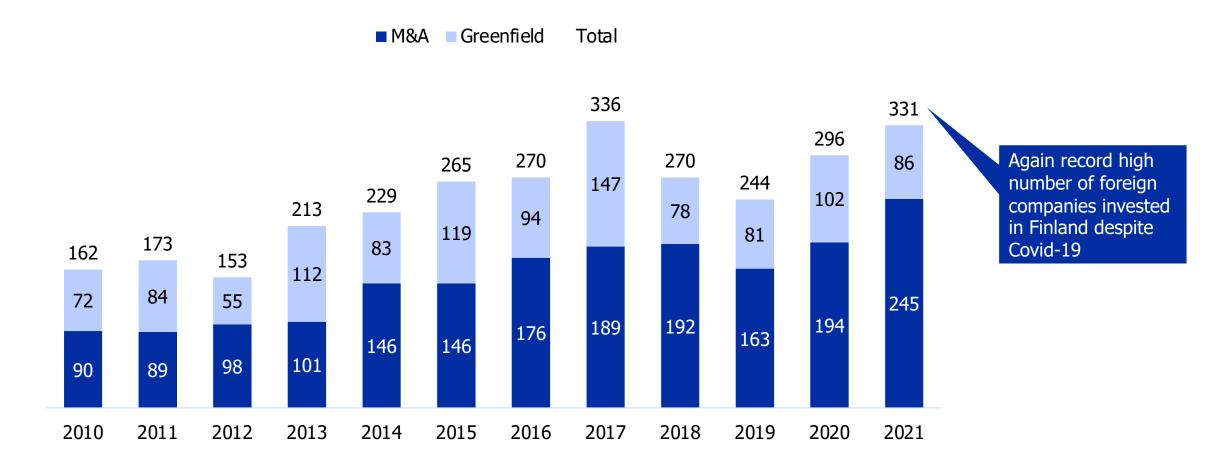
Annabella Polo Senior Advisor, Invest in Finland

#### **INVEST IN FINLAND RESULTS 2021**





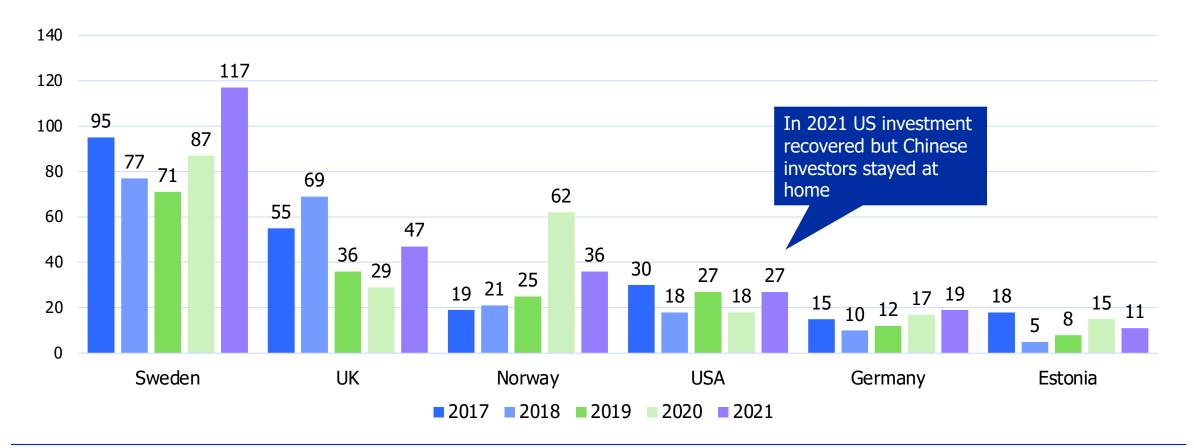
## NEW AND ACQUIRED ESTABLISHMENTS BY FOREIGN-OWNED COMPANIES IN FINLAND 2010–2021





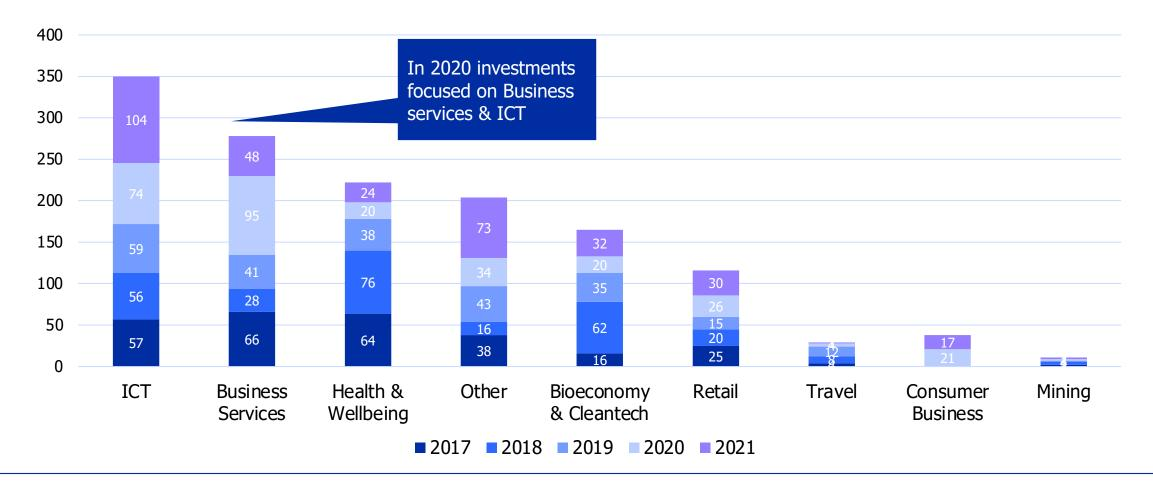
#### FDI LANDSCAPE IN FINLAND

## NEW & AQUIRED FOREIGN OWNED ESTABLISHMENTS BY **ULTIMATE PARENT'S COUNTRY** IN FINLAND 2017–2021



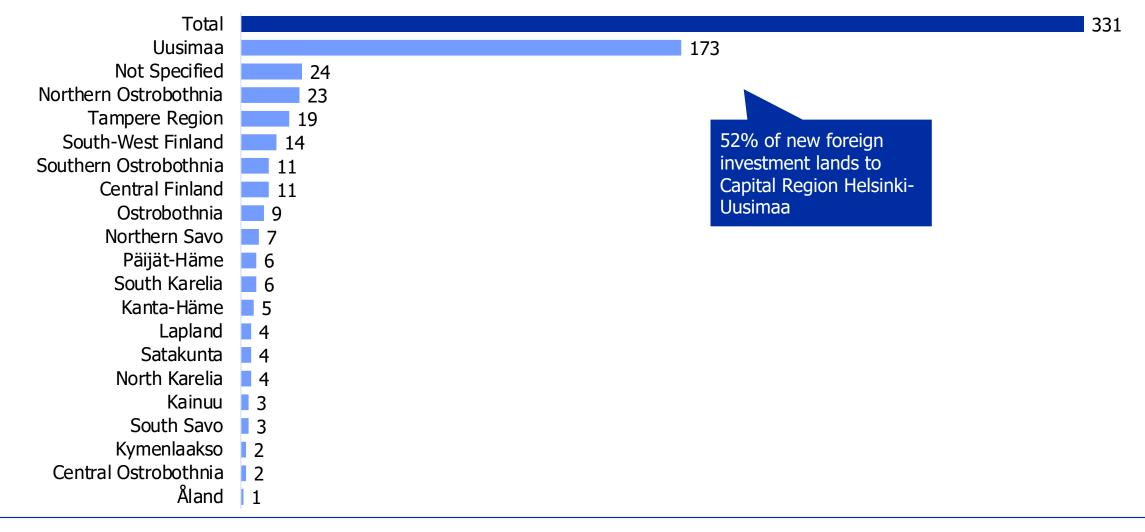
BUSINESS FINLAND

# NEW & ACQUIRED FOREIGN OWNED ESTABLISHMENTS BY **INDUSTRY** IN FINLAND 2017–2021



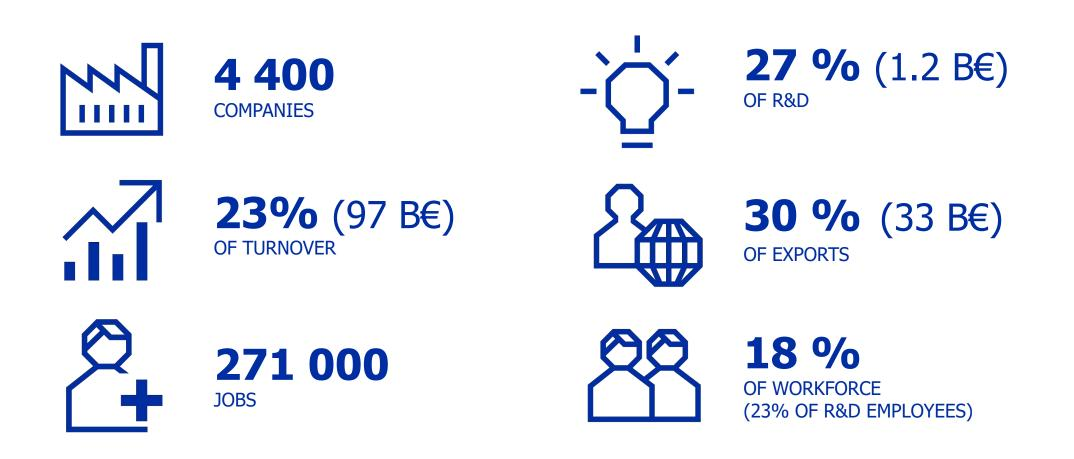
BUSINESS FINLAND

# NEW FDI BY FINNISH REGIONS 2021



S Source: Business Finland, Invest in Finland

#### **FDI LANDSCAPE IN FINLAND** FOREIGN-OWNED FIRMS ACCOUNT FOR 1% OF ALL FINNISH FIRMS, BUT...





# **FOREIGN-OWNED COMPANIES PERFORMED BETTER IN FINLAND DURING COVID-19**



Revenue decreased less (-1.5%)



Foreign-owned ICT-companies' revenue grew more (1.5 b€)



Foreign-owned industrial companies' revenue declined much more moderately (1 b€)

## **ESTIMATED CONTRIBUTION** OF FOREIGN OWNED COMPANIES IN FINLAND IN 2020

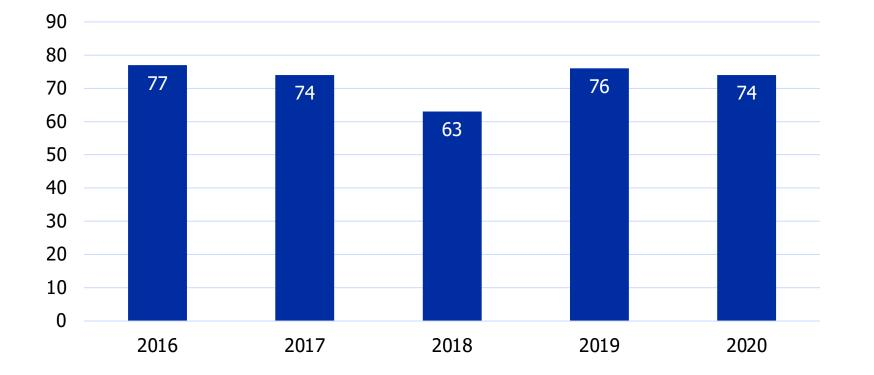
TURNOVER, €	CORPORATE TAX, €	VAT, €
63 100 000 000	1 300 000 000	16 400 000 000
EXPORTS, €	EMPLOYEES	VALUE ADDED, €
33 200 000 000	412 000	16 900 000 000





Source: Finnish Tax Administration 2020, Business Finland

## FDI INWARD STOCK OF **FOREIGN DIRECT INVESTMENTS** € billion 2016-2020

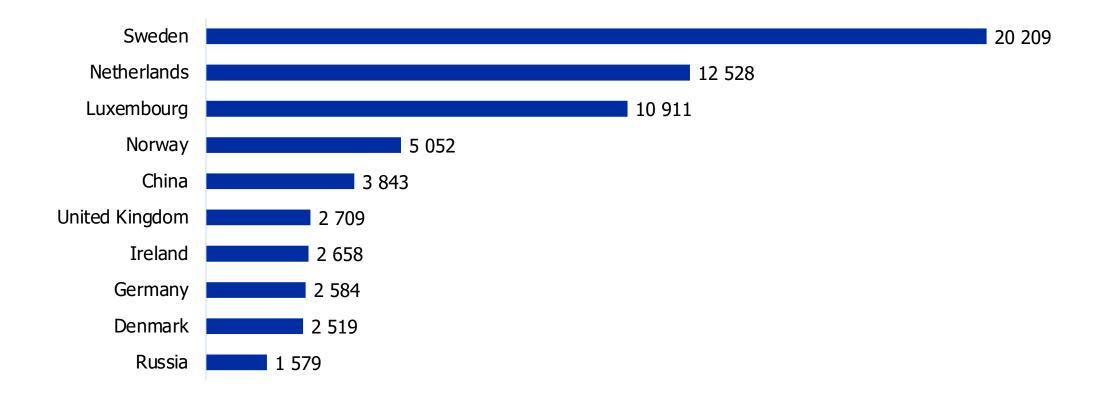


S Source: Statistics Finland 2021

BUSINESS FINLAND

#### FDI LANDSCAPE IN FINLAND

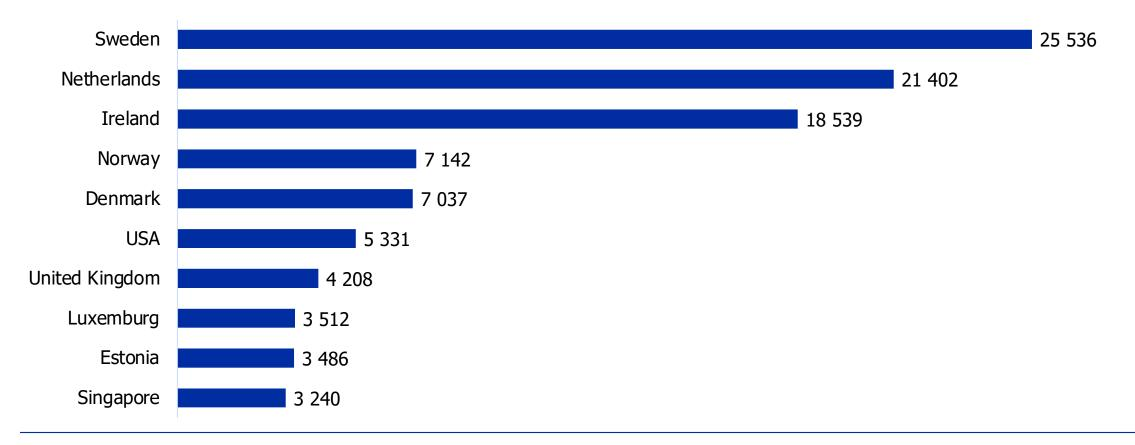
## FDI INWARD STOCK 2020 **TOP 10 IMMEDIATE INVESTOR COUNTRY** € million



**FINLAND** 

#### FDI LANDSCAPE IN FINLAND

#### FDI OUTWARD STOCK 2020 **TOP 10 DESTINATION COUNTRY** € million



BUSINESS Source: Statistics Finland 2021

**FINLAND**